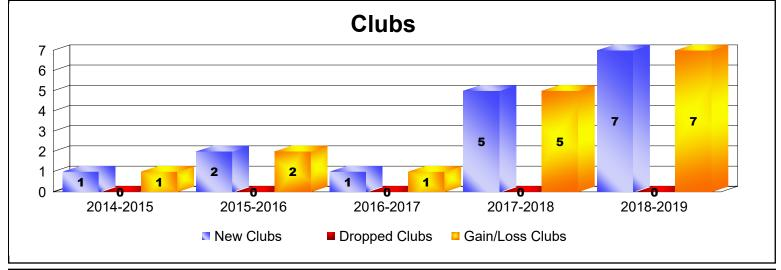
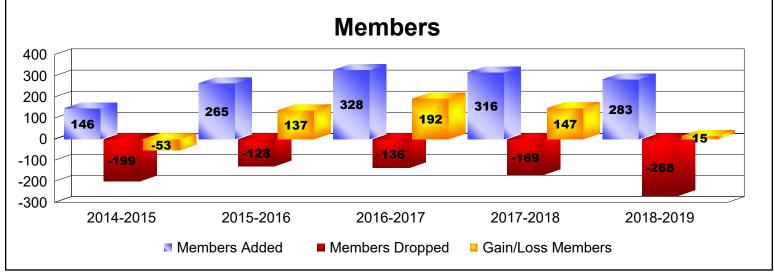
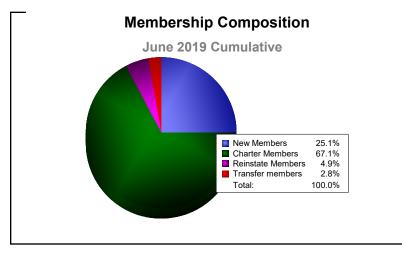
District 316 J

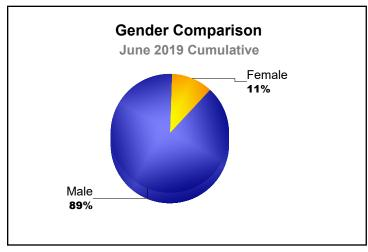
As of June 2019 Cumulative

Year	New Clubs	Dropped Clubs	Gain/ Loss Clubs	New Members	Charter Members	Reinstate Members	Transfer Members	Total Member Added	Total Members Dropped	Gain/ Loss Members
2014-2015	1	0	1	105	25	15	1	146	-199	-53
2015-2016	2	0	2	181	66	16	2	265	-128	137
2016-2017	1	0	1	302	21	2	3	328	-136	192
2017-2018	5	0	5	204	101	11	0	316	-169	147
2018-2019	7	0	7	71	190	14	8	283	-268	15
Average	3	0	3	173	81	12	3	268	-180	88









MBR0065 Page 1 of 1 10/23/2019 1:29:21PM